

# 2024 PAPA Regional Technical Meeting

#### 2023 PennDOT LTS Review



# 2023 Summary of Lot Payments (LTS and HOLA Lots)

Categories:

- Wearing & Binder Courses (Old 409, New 413)
  - Standard (409A, 409APWL, 413STDPWL)
  - RPS (409B, 409BPWL, 413RPSPWL)
- Base Course
  - Standard (409A, 409APWL, 413STDPWL)
- SMA (419)



# 2023 Summary of Lot Payments (LTS and HOLA Lots)

Includes:

Laboratory Testing Section (LTS) Data

- Includes Partial Lot Payments (n=1 or n=2)
- Does not include lots that have District Special Provisions (DSP)

Asphalt Local Acceptance (ALA) Data

- Entered in eCAMMS and includes lot payment
- Includes Partial Lot Payments (n=1 or n=2)
- Does not include lots that have District Special Provisions (DSP)



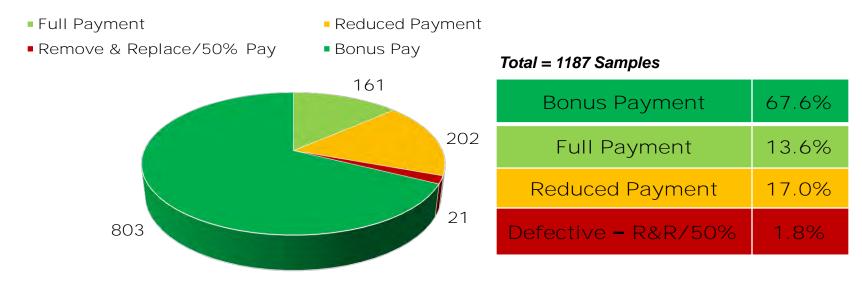
## 2023 LTS SAMPLES OVERVIEW

| NUMBER OF INCREMENTS PROCESSED BY LTS |            |       |       |
|---------------------------------------|------------|-------|-------|
|                                       | ACCEPTANCE | OTHER | TOTAL |
| IGNITION AND SOLVENT SAMPLES          | 5131       | 833   | 5964  |
| DENSITY SAMPLES                       | 4558       | 270   | 4828  |
| LONGITUDINAL JOINT SAMPLES            | 1454       |       | 1454  |
| GMM SAMPLES                           |            | 844   | 844   |
|                                       |            | TOTAL | 13090 |



## 2023 Statewide Lot Payment Wearing and Binder Courses

#### Lot Payment Wearing & Binder

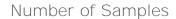


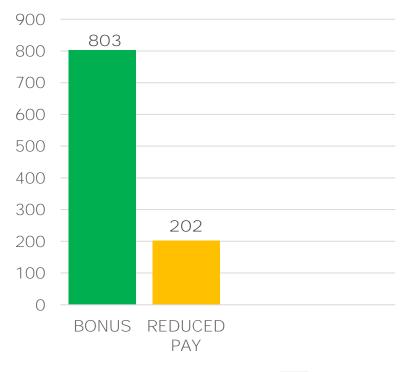
| Lots      | Total | AC | No.200 | Density |
|-----------|-------|----|--------|---------|
| Defective | 21    | 4  | 4      | 14      |



## Bonus vs. Reduced Pay Wearing and Binder Courses

| Pay Factor | Number of<br>Samples | TOTAL |  |
|------------|----------------------|-------|--|
| 74%        | 1                    |       |  |
| 82%        | 1                    |       |  |
| 83%        | 2                    |       |  |
| 85%        | 1                    |       |  |
| 86%        | 3                    |       |  |
| 87%        | 2                    |       |  |
| 88%        | 6                    |       |  |
| 89%        | 5                    |       |  |
| 90%        | 7                    | 202   |  |
| 91%        | 7                    | 202   |  |
| 92%        | 11                   |       |  |
| 93%        | 12                   |       |  |
| 94%        | 21                   |       |  |
| 95%        | 13                   |       |  |
| 96%        | 16                   |       |  |
| 97%        | 21                   |       |  |
| 98%        | 32                   |       |  |
| 99%        | 41                   |       |  |
| 100%       | 161                  |       |  |
| 101%       | 64                   |       |  |
| 102%       | 173                  | 803   |  |
| 103%       | 107                  | 605   |  |
| 104%       | 459                  |       |  |

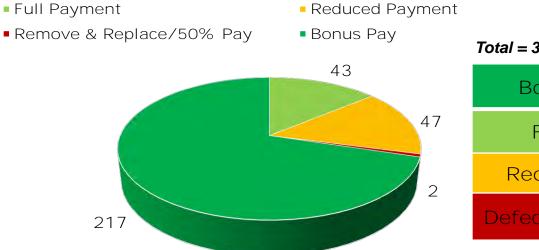






## 2023 Statewide Lot Payment Base Courses

#### Lot Payment Base Course



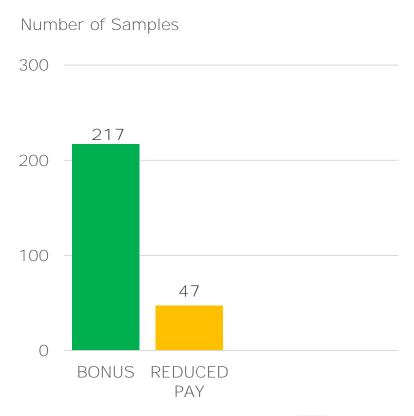
| Total | = 309 | Samples |  |
|-------|-------|---------|--|
|       |       |         |  |

| Bonus Payment       | 70.2% |
|---------------------|-------|
| Full Payment        | 13.9% |
| Reduced Payment     | 15.2% |
| Defective - R&R/50% | 0.6%  |

| Lots      | Total | AC | No.200 | Density     |
|-----------|-------|----|--------|-------------|
| Defective | 2     | 1  | 1      | Ο           |
|           |       | 7  |        | ennsylvania |

## Bonus vs. Reduced Pay Standard Base Course

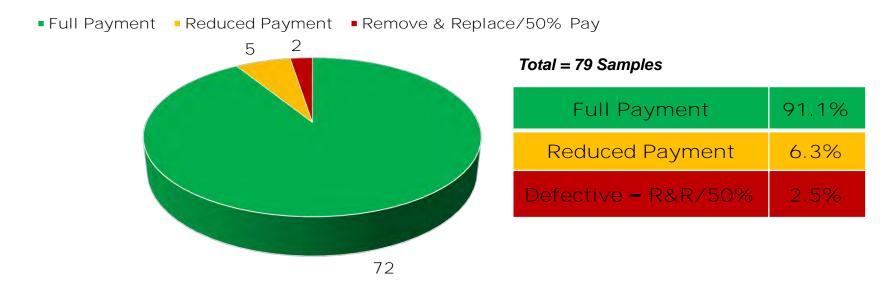
| Pay Factor | Number of<br>Samples | TOTAL |
|------------|----------------------|-------|
| 86%        | 1                    |       |
| 87%        | 1                    |       |
| 88%        | 1                    |       |
| 90%        | 1                    |       |
| 91%        | 3                    |       |
| 92%        | 1                    |       |
| 93%        | 1                    | 47    |
| 94%        | 6                    |       |
| 95%        | 3                    |       |
| 96%        | 4                    |       |
| 97%        | 6                    |       |
| 98%        | 11                   |       |
| 99%        | 8                    |       |
| 100%       | 43                   |       |
| 101%       | 13                   |       |
| 102%       | 37                   | 217   |
| 103%       | 20                   | 217   |
| 104%       | 147                  |       |

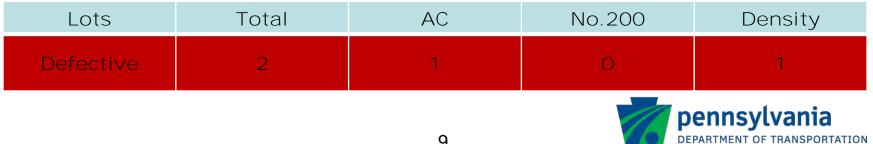




# 2023 Statewide Lot Payment SMA Wearing Courses

#### SMA Wearing Course





# 2023 LTS LONGITUDINAL JOINT SAMPLES

| LONGITUDINAL JOINT SAMPLES |              |     |  |
|----------------------------|--------------|-----|--|
| NUMBER OF INCREMENTS 1454  |              |     |  |
| NUMBER OF AVERAGES         |              | 253 |  |
| INCENTIVE                  | DISINCENTIVE |     |  |
| \$ 1,236,800               | \$ 141,950   |     |  |



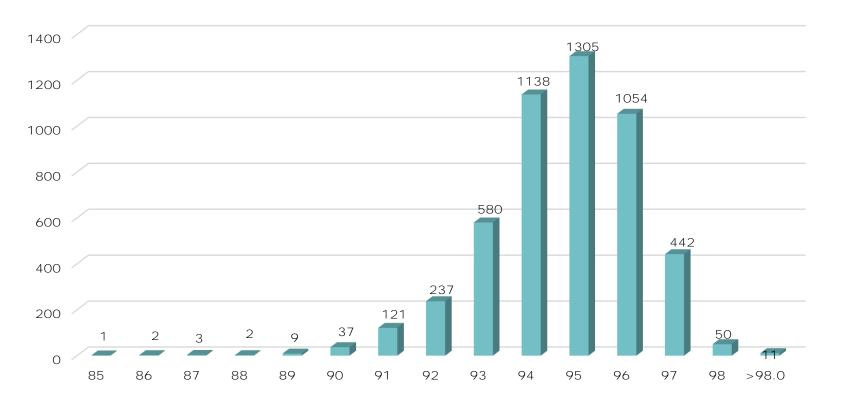
# 2023 LTS RETEST OVERVIEW

| 21 LOTS RETESTED |                                    |     |  |
|------------------|------------------------------------|-----|--|
| 6 LOTS           | FULL PAY OR BONUS PAY              | 29% |  |
| 8 LOTS           | RESULT DID NOT CHANGE OR GOT WORSE | 38% |  |
| 7 LOTS           | IMPROVED - REDUCED PAY             | 33% |  |



## 2023 Statewide Density Distribution Wearing and Binder Courses – Increments

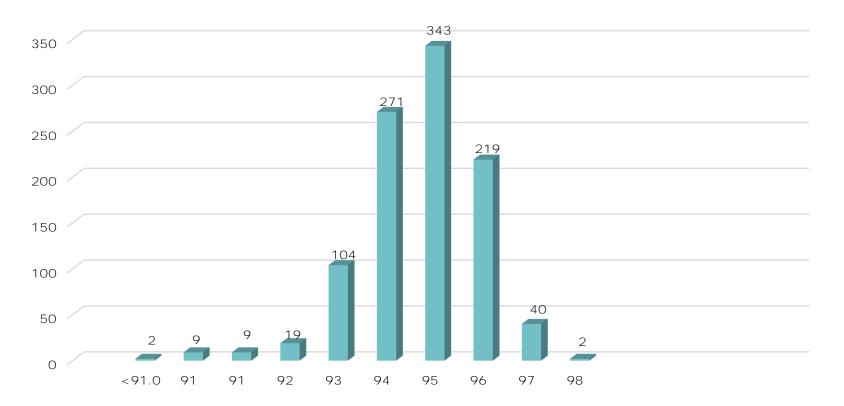
Total = 4992





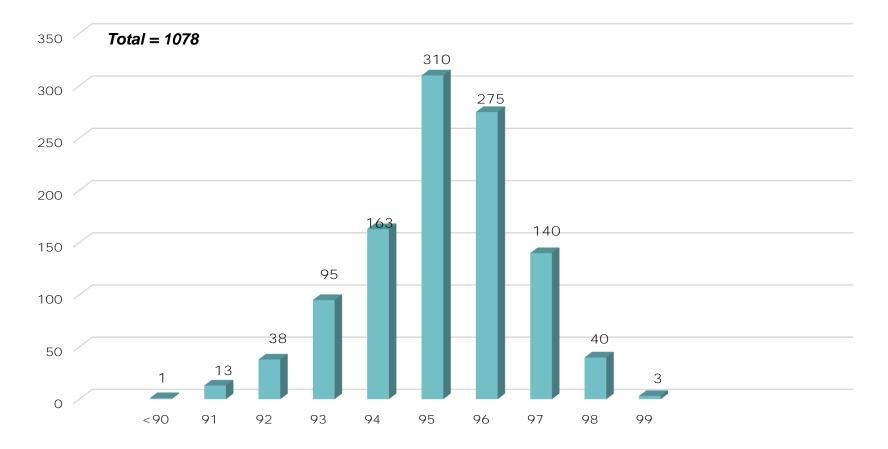
## 2023 Statewide Density Distribution Wearing and Binder Courses – Averages

Total = 1018



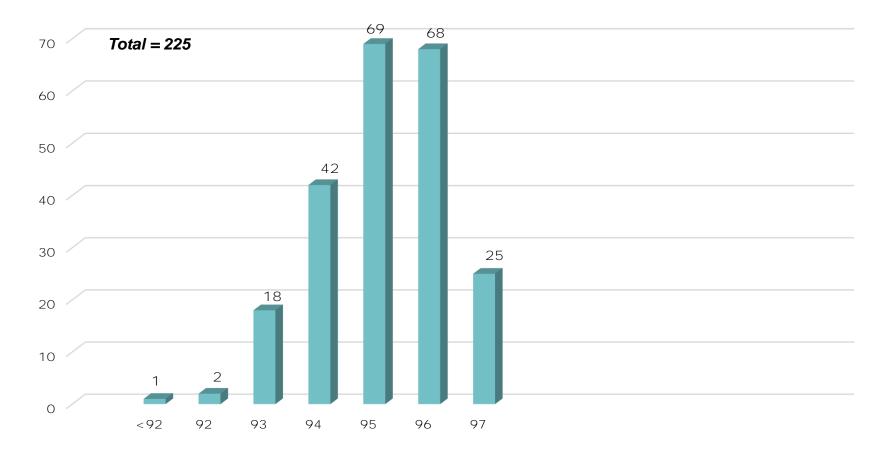


### 2023 Statewide Density Distribution Base Courses – Increments





## 2023 Statewide Density Distribution Base Courses – Lot Averages





## QUESTIONS?

## Jay Sengoz

## csengoz@pa.gov

